

Brazos River Authority

Quarterly Investment Report

For the Quarter Ended
August 31, 2015

Prepared by

Valley View Consulting, L.L.C.

The investment portfolio of the Brazos River Authority is in compliance with the Public Funds Investment Act and the Authority's Investment Policy and Investment Strategy Statements.

Chief Financial Officer	
Only	
Cash and Investment Manager	
Accounting Manager	

These reports were compiled using information provided by the Brazos River Authority. No procedures were performed to test the accuracy or completeness of this information. The market values included in these reports were obtained by Valley View Consulting, L.L.C. from sources believed to be accurate and represent proprietary valuation. Due to market fluctuations these levels are not necessarily reflective of current liquidation values. Yield calculations are not determined using standard performance formulas, are not representative of total return yields and do not account for investment advisor fees.

Summary:

Quarter End Results by Investment Category:

		May 3	1, 20	015		August	_		
Asset Type	E	Book Value	M	arket Value	<u> </u>	Book Value	M	arket Value	Ave. Yield
Demand/Pools/MMMF	\$	15,111,839	\$	15,111,839	\$	15,841,821	\$	15,841,821	0.22%
Securities/CDs		62,897,186		62,897,186		62,963,234		62,963,234	0.75%
Totals	\$	78,009,026	\$	78,009,026	\$	78,805,055	\$	78,805,055	

Average Yield for Current Qua	Fiscal Year-to-Date Average Yield (2)					
Total Portfolio	0.65%	Total Portfolio	0.63%			
Average Yield 1 year Treasury Note	0.22%	Average Yield 1 year Treasury Note	0.16%			

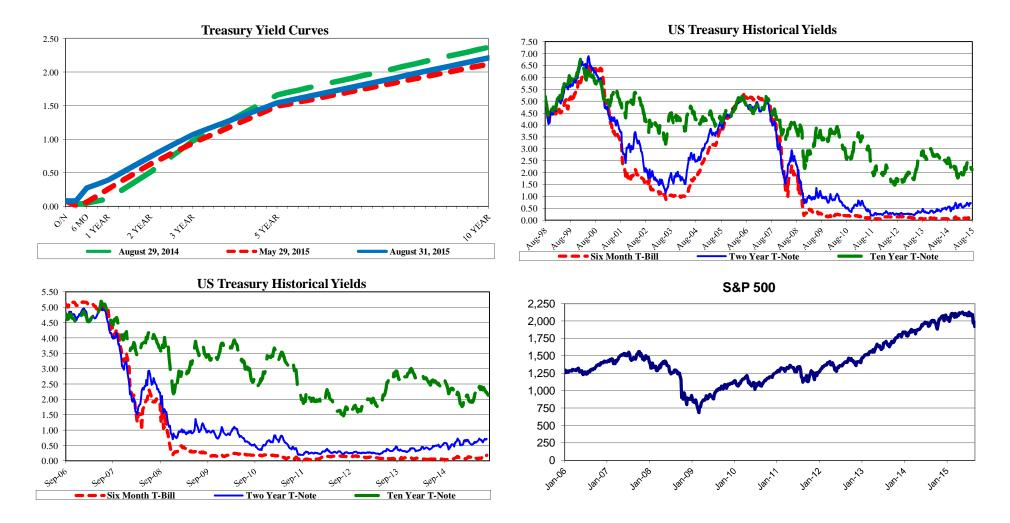
Inter	est Inco	me
Quarter	\$	128,032
Fiscal YTD	\$	505,568

⁽¹⁾ Average Yield for Current Quarter is calculated using quarter end report yield and adjusted book values and does not reflect a total return analysis or account for advisory fees.

⁽²⁾ Fiscal Year-to-Date Average Yields calculated using quarter end report yields and adjusted book values and does not reflect a total return analysis or account for advisory fees.

Economic Overview 8/31/2015

The Federal Open Market Committee (FOMC) maintained the Fed Funds target range between 0.00% and 0.25% (actual Fed Funds traded +/-10 bps). Second quarter GDP was revised upward to +3.7%. The European Central Bank (ECB) Quantitative Easing plan continues. The August new payroll numbers only recorded 173k, but revised June and July added 44k jobs. Overall unemployment reduced to 5.1%. The participation rate remained 62.6%. US stock markets fell significantly (S&P almost 10% from the peak). Chinese stock market and economic concerns dominated the markets. The FOMC meets September 16 and 17, with "lift-off" uncertain. Short to medium term US Government security yields are erratic with the international market turmoil.



Detail of Investment Holdings August 31, 2015

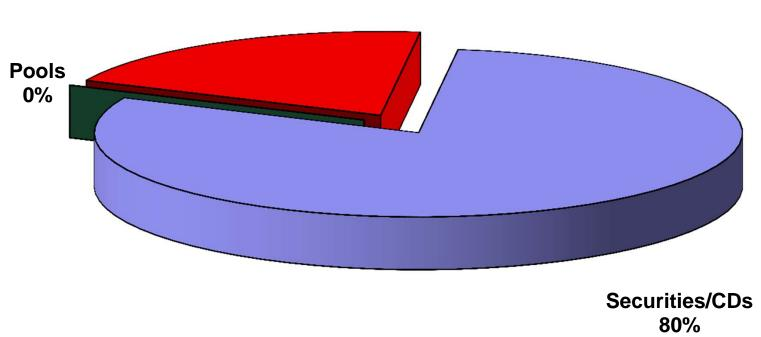
		Coupon/	Maturity	Settlement	Ori	ginal Face/	F	Purchased		Book	Market	Market	Life	
Description	Ratings	YTM	Date	Date	P	Par Value		Value		Value	Price	Value	(days)	Yield
Wells Fargo Disbursement		0.00%	09/01/15	08/31/15	\$	3,347,863	\$	3,347,863	\$	3,347,863	1.000	\$ 3,347,863	1	0.00%
BBVA Compass Checking		0.10%	09/01/15	08/31/15		505,686		505,686		505,686	1.000	505,686	1	0.10%
BBVA Compass Payroll		0.00%	09/01/15	08/31/15		1,586,500		1,586,500		1,586,500	1.000	1,586,500	1	0.00%
BBVA Compass Savings		0.10%	09/01/15	08/31/15		96,860		96,860		96,860	1.000	96,860	1	0.10%
BBVA Compass Employee Benefits		0.10%	09/01/15	08/31/15		(8,533)		(8,533)		(8,533)	1.000	(8,533)	1	0.10%
Graham Savings		0.25%	09/01/15	08/31/15		65,660		65,660		65,660	1.000	65,660	1	0.25%
Southside Bank MMA		0.22%	09/01/15	08/31/15		871,385		871,385		871,385	1.000	871,385	1	0.22%
Southwest Bank ICS		0.35%	09/01/15	08/31/15		9,021,772		9,021,772		9,021,772	1.000	9,021,772	1	0.35%
Wells Fargo		0.18%	09/01/15	08/31/15		350,019		350,019		350,019	1.000	350,019	1	0.18%
TexPool	AAAm	0.07%	09/01/15	08/31/15		4,610		4,610		4,610	1.000	4,610	1	0.07%
Alliance Bank CD		1.00%	09/02/15	09/02/13		3,648,140		3,648,140		3,648,140	100.000	3,648,140	2	1.00%
Alliance Bank CD		0.55%	10/09/15	10/09/14		2,008,239		2,008,239		2,008,239	100.000	2,008,239	39	0.55%
Alliance Bank CD		0.55%	10/22/15	10/22/14		2,008,239		2,008,239		2,008,239	100.000	2,008,239	52	0.55%
Comerica Bank CD		0.68%	12/16/15	09/16/13		2,026,208		2,026,208		2,026,208	100.000	2,026,208	107	0.68%
Comerica Bank CD		0.62%	01/07/16	10/07/13		2,022,851		2,022,851		2,022,851	100.000	2,022,851	129	0.62%
Independent Bank CDARS		0.65%	01/14/16	10/16/14		2,009,210		2,009,210		2,009,210	100.000	2,009,210	136	0.65%
Independent Bank CDARS		0.65%	01/21/16	10/23/14		3,013,439		3,013,439		3,013,439	100.000	3,013,439	143	0.65%
Comerica Bank CD		0.45%	01/25/16	04/23/14		1,006,021		1,006,021		1,006,021	100.000	1,006,021	147	0.45%
Comerica Bank CD		0.56%	02/22/16	02/20/14		2,016,820		2,016,820		2,016,820	100.000	2,016,820	175	0.56%
Comerica Bank CD		0.56%	03/04/16	03/04/14		2,015,954		2,015,954		2,015,954	100.000	2,015,954	186	0.56%
Comerica Bank CD		0.69%	04/07/16	10/07/13		2,025,447		2,025,447		2,025,447	100.000	2,025,447	220	0.69%
Comerica Bank CD		0.60%	04/25/16	04/23/14		4,032,142		4,032,142		4,032,142	100.000	4,032,142	238	0.60%
Comerica Bank CD		0.64%	05/23/16	05/23/14		4,032,173		4,032,173		4,032,173	100.000	4,032,173	266	0.64%
BTH Bank CD		0.70%	06/24/16	06/24/14		4,032,804		4,032,804		4,032,804	100.000	4,032,804	298	0.70%
Alliance Bank CD		0.95%	07/18/16	07/18/14		3,156,093		3,156,093		3,156,093	100.000	3,156,093	322	0.95%
Alliance Bank CD		0.65%	07/20/16	07/20/15		3,022,687		3,022,687		3,022,687	100.000	3,022,687	324	0.65%
Alliance Bank CD		0.95%	08/15/16	08/15/14		2,026,871		2,026,871		2,026,871	100.000	2,026,871	350	0.95%
Independent Bank CDARS		0.55%	09/08/16	06/11/15		1,101,360		1,101,360		1,101,360	100.000	1,101,360	374	0.55%
Comerica Bank CD		1.08%	09/16/16	09/16/13		1,020,889		1,020,889		1,020,889	100.000	1,020,889	382	1.08%
Comerica Bank CD		0.74%	12/23/16	12/23/14		2,009,874		2,009,874		2,009,874	100.000	2,009,874	480	0.74%
Comerica Bank CD		0.74%	12/27/16	12/26/14		1,016,456		1,016,456		1,016,456	100.000	1,016,456	484	0.74%
Comerica Bank CD		0.96%	02/28/17	08/28/14		2,019,285		2,019,285		2,019,285	100.000	2,019,285	547	0.96%
Comerica Bank CD		0.95%	03/24/17	09/24/14		1,020,494		1,020,494		1,020,494	100.000	1,020,494	571	0.95%
BTH Bank CDARS		0.95%	03/30/17	10/02/14		2,017,462		2,017,462		2,017,462	100.000	2,017,462	577	0.95%
Comerica Bank CD		0.69%	05/15/17	05/15/15		1,001,740		1,001,740		1,001,740	100.000	1,001,740	623	0.69%
Comerica Bank CD		0.75%	06/12/17	06/11/15		1,602,006		1,602,006		1,602,006	100.000	1,602,006	651	0.75%
Southside Bank CD		0.78%	08/14/17	08/14/15		2,000,000		2,000,000		2,000,000	100.000	2,000,000	714	0.78%
Comerica Bank CD		1.30%	10/09/17	10/09/14		2,045,344		2,045,344		2,000,000	100.000	2,045,344	770	1.30%
Southside Bank CD		1.00%	01/29/18	04/29/15		2,004,986		2,004,986		2,004,986	100.000	2,004,986	882	1.00%
					•	78,805,055	¢	78,805,055	\$	78,805,055		\$ 70 ONE NEE	256	0.650/
					Þ	10,000,005	Þ	10,000,000	φ	10,000,000		\$ 78,805,055		0.65%
													(1)	(2)

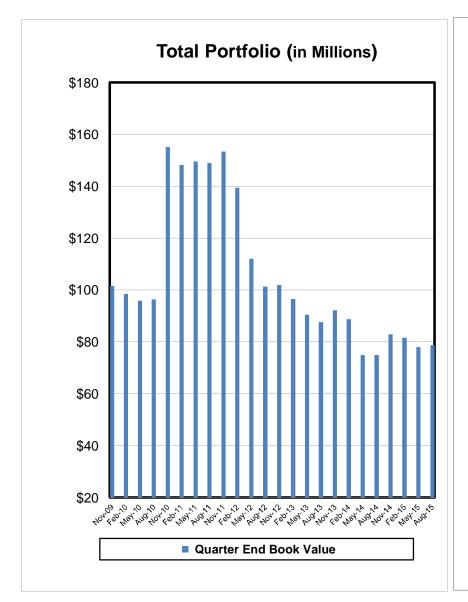
⁽¹⁾ Weighted average life - For purposes of calculating weighted average life bank, pool, and money market investments are assumed to mature the next business day.

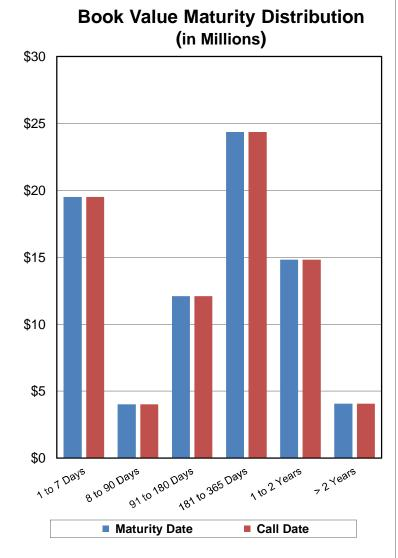
⁽²⁾ Weighted average yield to maturity - The weighted average yield to maturity is based on adjusted book value, realized and unrealized gains/losses and investment advisory fees are not considered. The yield for the reporting month is used for bank, pool, and money market investments.

Portfolio Composition

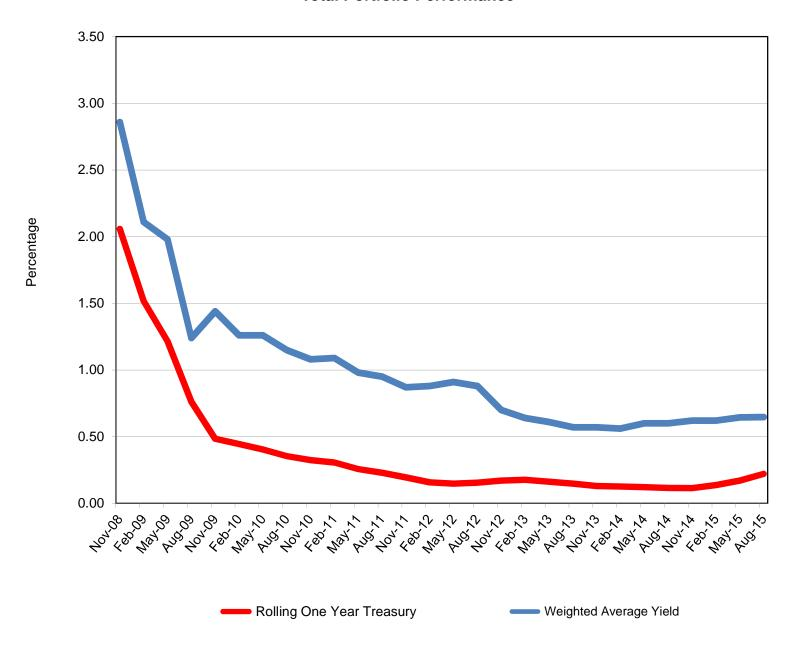
Bank Accounts 20%







Total Portfolio Performance



Book Value Comparison

					May 31	, 2015		_	August	31, 2015
		Coupon/	Maturity	Ori	ginal Face/		Purchase/	Maturity/Call/	Original Face/	
Description	Rating	Yield	Date		ar Value	Book Value	Adjustment	Adjustment	Par Value	Book Value
Wells Fargo Disbursement		0.00%	09/01/15	\$	5,612			\$ -	\$ 3,347,863	\$ 3,347,863
BBVA Compass Checking		0.10%	09/01/15		230,062	230,062	275,624		505,686	505,686
BBVA Compass Payroll		0.00%	09/01/15		2,000,000	2,000,000		(413,500)	1,586,500	1,586,500
BBVA Compass Savings		0.10%	09/01/15		2,953,488	2,953,488		(2,856,628)	96,860	96,860
BBVA Compass Employee Benefits		0.10%	09/01/15		16,212	16,212		(24,745)	(8,533)	(8,533)
Graham Savings		0.25%	09/01/15		25,807	25,807	39,853		65,660	65,660
Southside Bank MMA		0.22%	09/01/15		862,238	862,238	9,147		871,385	871,385
Southwest Bank ICS		0.35%	09/01/15		9,013,812	9,013,812	7,959		9,021,772	9,021,772
Wells Fargo		0.18%	09/01/15				350,019		350,019	350,019
TexPool	AAAm	0.07%	09/01/15		4,609	4,609	1		4,610	4,610
Southside Bank CD		0.50%	06/08/15		1,007,503	1,007,503		(1,007,503)	_	_
Independent Bank CDARS		0.40%	06/11/15		1,708,311	1,708,311		(1,708,311)	_	_
Alliance Bank CD		0.75%	07/20/15		3,016,922	3,016,922		(3,016,922)	_	_
Comerica Bank CD		0.55%	08/14/15		2,033,012	2,033,012		(2,033,012)	_	_
Alliance Bank CD		1.00%	09/02/15		3,638,968	3,638,968	9,172	(, , , ,	3,648,140	3,648,140
Alliance Bank CD		0.55%	10/09/15		2,005,489	2,005,489	2,750		2,008,239	2,008,239
Alliance Bank CD		0.55%	10/22/15		2,005,489	2,005,489	2,750		2,008,239	2,008,239
Comerica Bank CD		0.68%	12/16/15		2,022,739	2,022,739	3,469		2,026,208	2,026,208
Comerica Bank CD		0.62%	01/07/16		2,019,693	2,019,693	3,158		2,022,851	2,022,851
Independent Bank CDARS		0.65%	01/14/16		2,005,957	2,005,957	3,253		2,009,210	2,009,210
Independent Bank CDARS		0.65%	01/21/16		3,008,560	3,008,560	4,879		3,013,439	3,013,439
Comerica Bank CD		0.45%	01/25/16		1,004,881	1,004,881	1,140		1,006,021	1,006,021
Comerica Bank CD		0.56%	02/22/16		2,013,976	2,013,976	2,844		2,016,820	2,016,820
Comerica Bank CD		0.56%	03/04/16		2,013,112	2,013,112	2,843		2,015,954	2,015,954
Comerica Bank CD		0.69%	04/07/16		2,021,928	2,021,928	3,519		2,025,447	2,025,447
Comerica Bank CD		0.60%	04/25/16		4,026,051	4,026,051	6,092		4,032,142	4,032,142
Comerica Bank CD		0.64%	05/23/16		4,025,675	4,025,675	6,498		4,032,173	4,032,173
BTH Bank CD		0.70%	06/24/16		4,025,697	4,025,697	7,107		4,032,804	4,032,804
Alliance Bank CD		0.95%	07/18/16		3,148,635	3,148,635	7,458		3,156,093	3,156,093
Alliance Bank CD		0.65%	07/10/16		3,140,000	3,140,000	3,022,687		3,022,687	3,022,687
Alliance Bank CD		0.05%	08/15/16		2,022,029	2,022,029	4,842		2,026,871	2,026,871
Independent Bank CDARS		0.55%	09/08/16		2,022,029	2,022,029	1,101,360		1,101,360	1,101,360
Comerica Bank CD		1.08%	09/06/16		1,018,115	1,018,115	2,774			1,020,889
Comerica Bank CD		0.74%	12/23/16		2,006,130	2,006,130	3,744		1,020,889 2,009,874	2,009,874
Comerica Bank CD		0.74%	12/23/16							2,009,674 1,016,456
Comerica Bank CD Comerica Bank CD					1,014,563	1,014,563	1,894		1,016,456	, ,
Comerica Bank CD Comerica Bank CD		0.96%	02/28/17		2,014,406	2,014,406	4,878		2,019,285	2,019,285
		0.95%	03/24/17		1,018,054	1,018,054	2,440		1,020,494	1,020,494
BTH Bank CDARS		0.95%	03/30/17		2,012,637	2,012,637	4,825		2,017,462	2,017,462
Comerica Bank CD		0.69%	05/15/17		1,000,000	1,000,000	1,740		1,001,740	1,001,740
Comerica Bank CD		0.75%	06/12/17				1,602,006		1,602,006	1,602,006
Southside Bank CD		0.78%	08/14/17		0.000.055	0.000.055	2,000,000		2,000,000	2,000,000
Comerica Bank CD		1.30%	10/09/17		2,038,656	2,038,656	6,687		2,045,344	2,045,344
Southside Bank CD		1.00%	01/29/18		2,000,000	2,000,000	4,986		2,004,986	2,004,986
				\$	78,009,026	\$ 78,009,026	\$ 11,856,649	\$ (11,060,620)	\$ 78,805,055	\$ 78,805,055

Market Value Comparison

					May 31	1, 20)15		,		August	31, 2	2015
		Coupon/	Maturity	0	riginal Face/			_	Qtr to Qtr	Oı	riginal Face/		
Description	Rating	Discount	Date		Par Value	Ma	arket Value		Change		Par Value	Ma	rket Value
Wells Fargo Disbursement		0.00%	09/01/15	\$	5,612	\$	5,612	\$	3,342,252	\$	3,347,863	\$	3,347,863
BBVA Compass Checking		0.10%	09/01/15		230,062		230,062		275,624		505,686		505,686
BBVA Compass Payroll		0.00%	09/01/15		2,000,000		2,000,000		(413,500)		1,586,500		1,586,500
BBVA Compass Savings		0.10%	09/01/15		2,953,488		2,953,488		(2,856,628)		96,860		96,860
BBVA Compass Employee Benefits		0.10%	09/01/15		16,212		16,212		(24,745)		(8,533)		(8,533
Graham Savings		0.25%	09/01/15		25,807		25,807		39,853		65,660		65,660
Southside Bank MMA		0.22%	09/01/15		862,238		862,238		9,147		871,385		871,385
Southwest Bank ICS		0.35%	09/01/15		9,013,812		9,013,812		7,959		9,021,772		9,021,772
Wells Fargo		0.18%	09/01/15						350,019		350,019		350,019
TexPool	AAAm	0.07%	09/01/15		4,609		4,609		1		4,610		4,610
Southside Bank CD		0.50%	06/08/15		1,007,503		1,007,503		(1,007,503)		_		_
Independent Bank CDARS		0.40%	06/11/15		1,708,311		1,708,311		(1,708,311)		_		_
Alliance Bank CD		0.75%	07/20/15		3,016,922		3,016,922		(3,016,922)		_		_
Comerica Bank CD		0.55%	08/14/15		2,033,012		2,033,012		(2,033,012)		_		_
Alliance Bank CD		1.00%	09/02/15		3,638,968		3,638,968		9,172		3,648,140		3,648,140
Alliance Bank CD		0.55%	10/09/15		2,005,489		2,005,489		2,750		2,008,239		2,008,239
Alliance Bank CD		0.55%	10/22/15		2,005,489		2,005,489		2,750		2,008,239		2,008,239
Comerica Bank CD		0.68%	12/16/15		2,022,739		2,022,739		3,469		2,026,208		2,026,208
Comerica Bank CD		0.62%	01/07/16		2,019,693		2,019,693		3,158		2,022,851		2,022,851
Independent Bank CDARS		0.65%	01/14/16		2,005,957		2,005,957		3,253		2,009,210		2,009,210
Independent Bank CDARS		0.65%	01/21/16		3,008,560		3,008,560		4,879		3,013,439		3,013,439
Comerica Bank CD		0.45%	01/25/16		1,004,881		1,004,881		1,140		1,006,021		1,006,021
Comerica Bank CD		0.56%	02/22/16		2,013,976		2,013,976		2,844		2,016,820		2,016,820
Comerica Bank CD		0.56%	03/04/16		2,013,112		2,013,112		2,843		2,015,954		2,015,954
Comerica Bank CD		0.69%	04/07/16		2,021,928		2,021,928		3,519		2,025,447		2,025,447
Comerica Bank CD		0.60%	04/25/16		4,026,051		4,026,051		6,092		4,032,142		4,032,142
Comerica Bank CD		0.64%	05/23/16		4,025,675		4,025,675		6,498		4,032,173		4,032,173
BTH Bank CD		0.70%	06/24/16		4,025,697		4,025,697		7,107		4,032,804		4,032,804
Alliance Bank CD		0.95%	07/18/16		3,148,635		3,148,635		7,458		3,156,093		3,156,093
Alliance Bank CD		0.65%	07/20/16		-, ,		-,,		3,022,687		3,022,687		3,022,687
Alliance Bank CD		0.95%	08/15/16		2,022,029		2,022,029		4,842		2,026,871		2,026,871
Independent Bank CDARS		0.55%	09/08/16		_,,,,		_,,,,		1,101,360		1,101,360		1,101,360
Comerica Bank CD		1.08%	09/16/16		1,018,115		1,018,115		2,774		1,020,889		1,020,889
Comerica Bank CD		0.74%	12/23/16		2,006,130		2,006,130		3,744		2,009,874		2,009,874
Comerica Bank CD		0.74%	12/27/16		1,014,563		1,014,563		1,894		1,016,456		1,016,456
Comerica Bank CD		0.96%	02/28/17		2,014,406		2,014,406		4,878		2,019,285		2,019,285
Comerica Bank CD		0.95%	03/24/17		1,018,054		1,018,054		2,440		1,020,494		1,020,494
BTH Bank CDARS		0.95%	03/30/17		2,012,637		2,012,637		4,825		2,017,462		2,017,462
Comerica Bank CD		0.69%	05/15/17		1,000,000		1,000,000		1,740		1,001,740		1,001,740
Comerica Bank CD		0.75%	06/12/17		.,555,550		.,000,000		1,602,006		1,602,006		1,602,006
Southside Bank CD		0.78%	08/14/17						2,000,000		2,000,000		2,000,000
Comerica Bank CD		1.30%	10/09/17		2,038,656		2,038,656		6,687		2,045,344		2,045,344
Southside Bank CD		1.00%	01/29/18		2,000,000		2,000,000		4,986		2,043,344		2,004,986
				\$	78,009,026	\$	78 009 026	\$	796,029	\$	78,805,055	\$	78,805,055

Allocation - Book Value August 31, 2015

Description	Portfolio Total	Current Operating	Operating Reserve	Bond Proceeds	Bond Reserve	Debt Service	Repair and Replacement
Wells Fargo Disbursement	\$ 3,347,863	\$ 3,347,863	\$ -	\$ -	\$ -	\$ -	\$ -
BBVA Compass Checking	505,686	505,686	_	_	_	_	_
BBVA Compass Payroll	1,586,500	1,586,500	_	_	_	_	_
BBVA Compass Savings	96,860	35,205	_	_	1,686	_	59,970
BBVA Compass Employee Benefits	(8,533)	(8,533)	_	_	_	_	_
Graham Savings	65,660	65,660	_	_	_	_	_
Southside Bank MMA	871,385	_	871,385	_	_	_	_
Southwest Bank ICS	9,021,772	324,149	2,780,738	2,946,992	_	2,774,041	195,851
Wells Fargo	350,019	350,019	_	_	_	_	_
TexPool	4,610	4,610	_	_	_	_	_
09/02/15	3,648,140	_	2,223,485	_	1,424,655	_	_
10/09/15	2,008,239	_	2,008,239	_	_	_	_
10/22/15	2,008,239	_	2,008,239	_	_	_	_
12/16/15	2,026,208	_	1,013,104	_	_	_	1,013,104
01/07/16	2,022,851	_	2,022,851	_	_	_	
01/14/16	2,009,210	_	2,009,210	_	_	_	_
01/21/16	3,013,439	_	3,013,439	_	_	_	_
01/25/16	1,006,021	_	1,006,021	_	_	_	_
02/22/16	2,016,820	_	2,016,820	_	_	_	_
03/04/16	2,015,954	_	2,015,954	_	_	_	_
04/07/16	2,025,447	_	2,025,447	_	_	_	_
04/25/16	4,032,142	_	4,032,142	_	_	_	_
05/23/16	4,032,173	_	4,032,173	_	_	_	_
06/24/16	4,032,804	_	4,032,804	_	_	_	_
07/18/16	3,156,093	_	3,156,093	_	_	_	_
07/20/16	3,022,687	3,022,687	_	_	_	_	_
08/15/16	2,026,871	_	1,396,857	_	630,015	_	_
09/08/16	1,101,360	_	· · -	_	205,253	_	896,106
09/16/16	1,020,889	_	1,020,889	_	, <u> </u>	_	´ –
12/23/16	2,009,874	_	2,009,874	_	_	_	_
12/27/16	1,016,456	_	_	_	_	_	1,016,456
02/28/17	2,019,285	_	2,019,285	_	_	_	_
03/24/17	1,020,494	_	1,020,494	_	_	_	_
03/30/17	2,017,462	_	2,017,462	_	_	_	_
05/15/17	1,001,740	_	1,001,740	_	_	_	_
06/12/17	1,602,006	727,912		_	_	_	874,095
08/14/17	2,000,000	-	1,000,000				1,000,000
10/09/17	2,045,344	_	2,045,344	_	_	_	_
01/29/18	2,004,986	_	2,004,986	_	_	_	_
Totals	\$ 78,805,055	\$ 9,961,757	\$ 55,805,074	\$ 2,946,992	\$ 2,261,609	\$ 2,774,041	\$ 5,055,582

Allocation - Market Value August 31, 2015

Description	Portfolio Total	Current Operating	Operating Reserve	Bond Proceeds	Bond Reserve	Debt Service	Repair and Replacement
Wells Fargo Disbursement	\$ 3,347,863	\$ 3,347,863	\$ -	\$ -	\$ -	\$ -	\$ -
BBVA Compass Checking	505,686	505,686	_	_	_	_	_
BBVA Compass Payroll	1,586,500	1,586,500	_	_	_	_	_
BBVA Compass Savings	96,860	35,205	_	_	1,686	_	59,970
BBVA Compass Employee Benefits	(8,533)	(8,533)	_	_	-	_	-
Graham Savings	65,660	65,660	_	_	_	_	_
Southside Bank MMA	871,385	-	871,385	_	_	_	_
Southwest Bank ICS	9,021,772	324,149	2,780,738	2,946,992	_	2,774,041	195,851
Wells Fargo	350,019	350,019	2,700,700	2,040,002	_	2,777,041	100,001
TexPool	4,610	4,610	_	_	_	_	_
09/02/15	3,648,140	_	2,223,485	_	1,424,655	_	_
10/09/15	2,008,239	_	2,008,239	_	_	_	_
10/22/15	2,008,239	_	2,008,239	_	_	_	_
12/16/15	2,026,208	_	1,013,104	_	_	_	1,013,104
01/07/16	2,022,851	_	2,022,851	_	_	_	- 1,010,101
01/14/16	2,009,210	_	2,009,210	_	_	_	_
01/21/16	3,013,439	_	3,013,439	_	_	_	_
01/25/16	1,006,021	_	1,006,021	_	_	_	_
02/22/16	2,016,820	_	2,016,820	_	_	_	_
03/04/16	2,015,954	_	2,015,954	_	_	_	_
04/07/16	2,025,447	_	2,025,447	_	_	_	_
04/25/16	4,032,142	_	4,032,142	_	_	_	_
05/23/16	4,032,173	_	4,032,173	_	_	_	_
06/24/16	4,032,804	_	4,032,804		_	_	_
07/18/16	3,156,093	_	3,156,093		_	_	_
07/20/16	3,022,687	3,022,687	J, 150,095 —			_	
08/15/16	2,026,871	5,022,007	1,396,857	_	630,015	_	_
09/08/16	1,101,360	_	1,590,657	_	205,253	_	896,106
09/16/16	1,020,889	_	1,020,889	_	200,200	_	090,100
12/23/16	2,009,874	_	2,009,874	_	_	_	_
12/27/16	1,016,456	_	2,009,074			_	1,016,456
02/28/17	2,019,285	_	2,019,285	_	_	_	1,010,430
03/24/17	1,020,494	_	1,020,494	_	_	_	_
03/30/17	2,017,462	_	2,017,462	_	_	_	_
05/15/17	1,001,740	_	1,001,740	_	_	_	_
06/12/17	1,602,006	727,912	1,001,740	_	_	_	874,095
08/14/17		727,912	1,000,000	_	_	_	1,000,000
	2,000,000			_	_	_	1,000,000
10/09/17 01/29/18	2,045,344 2,004,986	_	2,045,344 2,004,986	_ _		_	-
Totals	\$ 78,805,055	\$ 9,961,757	\$ 55,805,074	\$ 2,946,992	\$ 2,261,609	\$ 2,774,041	\$ 5,055,582

Allocation - Book Value May 31, 2015

Description	Portfolio Total	Current Operating	Operating Reserve	Bond Proceeds	Bond Reserve	Debt Service	Repair and Replacement
Wells Fargo Disbursement	\$ 5,612	\$ 5,612	\$ -	\$ -	\$ -	\$ -	\$ -
BBVA Compass Checking	230,062	230,062	_	_	_	_	_
BBVA Compass Payroll	2,000,000	2,000,000	_	_	_	_	_
BBVA Compass Savings	2,953,488	2,868,541	_	_	7,200	_	77,747
BBVA Compass Employee Benefits	16,212	16,212	_	_	_	_	_
Graham Savings	25,807	25,807	_	_	_	_	_
Southside Bank MMA	862,238	_	862,238	_	_	_	_
Southwest Bank ICS	9,013,812	_	2,672,313	2,998,143		2,865,393	477,962
TexPool	4,609	4,609	_	_	_	_	_
06/08/15	1,007,503	800,965	_	_	206,538	_	_
06/11/15	1,708,311	203,992	_	_	_	_	1,504,318
07/20/15	3,016,922	3,016,922	_	_	_	_	_
08/14/15	2,033,012	_	1,023,354	_	_	_	1,009,658
09/02/15	3,638,968	_	2,217,894	_	1,421,073	_	_
10/09/15	2,005,489	_	2,005,489	_	_	_	_
10/22/15	2,005,489	_	2,005,489	_	_	_	_
12/16/15	2,022,739	_	1,011,369	_	_	_	1,011,369
01/07/16	2,019,693	_	2,019,693	_	_	_	_
01/14/16	2,005,957	_	2,005,957	_	_	_	_
01/21/16	3,008,560	_	3,008,560	_	_	_	_
01/25/16	1,004,881	_	1,004,881	_	_	_	_
02/22/16	2,013,976	_	2,013,976	_	_	_	_
03/04/16	2,013,112	_	2,013,112	_	_	_	_
04/07/16	2,021,928	_	2,021,928	_	_	_	_
04/25/16	4,026,051	_	4,026,051	_	_	_	_
05/23/16	4,025,675	_	4,025,675	_	_	_	_
06/24/16	4,025,697	_	4,025,697	_	_	_	_
07/18/16	3,148,635	_	3,148,635	_	_	_	_
08/15/16	2,022,029	_	1,393,520	_	628,510	_	_
09/16/16	1,018,115	_	1,018,115	_	_	_	_
12/23/16	2,006,130	_	2,006,130	_	_	_	_
12/27/16	1,014,563	_	_	_	_	_	1,014,563
02/28/17	2,014,406	_	2,014,406	_	_	_	_
03/24/17	1,018,054	_	1,018,054	_	_	_	_
03/30/17	2,012,637	_	2,012,637	_	_	_	_
05/15/17	1,000,000	_	1,000,000	_	_	_	_
10/09/17	2,038,656	_	2,038,656	_	_	_	_
01/29/18	2,000,000	_	2,000,000	_	-	_	-
Totals	\$ 78,009,026	\$ 9,172,721	\$ 55,613,829	\$ 2,998,143	\$ 2,263,321	\$ 2,865,393	\$ 5,095,618

Allocation - Market Value May 31, 2015

Description	Portfolio Total	Current Operating	Operating Reserve	Bond Proceeds	Bond Reserve	Debt Service	Repair and Replacement
Wells Fargo Disbursement	\$ 5,612			\$ -	\$ -	\$ -	\$ -
BBVA Compass Checking	230,062	230,062	_	_	_	_	_
BBVA Compass Payroll	2,000,000	2,000,000	_	_	_	_	_
BBVA Compass Savings	2,953,488	2,868,541	_	_	7,200	_	77,747
BBVA Compass Employee Benefits	16,212	16,212	_	_	-,200	_	
Graham Savings	25,807	25,807	_	_	_	_	_
Southside Bank MMA	862,238		862,238	_	_	_	_
Southwest Bank ICS	9,013,812	_	2,672,313	2,998,143	_	2,865,393	477,962
TexPool	4,609	4,609			_	_,,,,,,,,,,,,,,,,,,,,,,,,,,,,,,,,,,,,,,	-
06/08/15	1,007,503	800,965	_	_	206,538	_	_
06/11/15	1,708,311	203,992	_	_	_	_	1,504,318
07/20/15	3,016,922	3,016,922	_	_	_	_	
08/14/15	2,033,012	_	1,023,354	_	_	_	1,009,658
09/02/15	3,638,968	_	2,217,894	_	1,421,073	_	_
10/09/15	2,005,489	_	2,005,489	_	_	_	_
10/22/15	2,005,489	_	2,005,489	_	_	_	_
12/16/15	2,022,739	_	1,011,369	_	_	_	1,011,369
01/07/16	2,019,693	_	2,019,693	_	_	_	_
01/14/16	2,005,957	_	2,005,957	_	_	_	_
01/21/16	3,008,560	_	3,008,560	_	_	_	_
01/25/16	1,004,881	_	1,004,881	_	_	_	_
02/22/16	2,013,976	_	2,013,976	_	_	_	_
03/04/16	2,013,112	_	2,013,112	_	_	_	_
04/07/16	2,021,928	_	2,021,928	_	_	_	_
04/25/16	4,026,051	_	4,026,051	_	_	_	_
05/23/16	4,025,675	_	4,025,675	_	_	_	_
06/24/16	4,025,697	_	4,025,697	_	_	_	_
07/18/16	3,148,635	_	3,148,635	_	_	_	_
08/15/16	2,022,029	_	1,393,520	_	628,510	_	_
09/16/16	1,018,115	_	1,018,115	_	_	_	_
12/23/16	2,006,130	_	2,006,130	_	_	_	_
12/27/16	1,014,563	_	_	_	_	_	1,014,563
02/28/17	2,014,406	_	2,014,406	_	_	_	_
03/24/17	1,018,054	_	1,018,054	_	_	_	_
03/30/17	2,012,637	_	2,012,637	_	_	_	_
05/15/17	1,000,000	_	1,000,000	_	_	_	_
10/09/17	2,038,656	_	2,038,656	_	_	_	_
01/29/18	2,000,000	-	2,000,000	-	_	-	-
Totals	\$ 78,009,026	\$ 9,172,721	\$ 55,613,829	\$ 2,998,143	\$ 2,263,321	\$ 2,865,393	\$ 5,095,618

Report Abbreviations

CD Certificate of Deposit

CDARS Certificate of Deposit Account Registry Service

Demand Demand Deposit Bank Accounts

FFCB Federal Farm Credit Bank FHLB Federal Home Loan Bank

FHLMC Federal Home Loan Mortgage Corporation
FNMA Federal National Mortgage Association
FRMAC Farmer Agricultural Mortgage Corporation
FCDN Federal Farm Credit Bank - Discount Note
FHDN Federal Home Loan Bank - Discount Note

FMCDN Federal Home Loan Mortgage Corporation - Discount Note FNDN Federal National Mortgage Association - Discount Note FRMDN Farmer Agricultural Mortgage Corporation - Discount Note

FNMA MBS Federal National Mortgage Association - Mortgage Backed Security

ICS Insured Cash Sweep
MMA Money Market Account
MMMF Money Market Mutual Fund

NOW Negotiable Order of Withdrawal Account